

October 2020 Saint Louis University/YouGov Poll Results

Dr. Steven Rogers SLU/YouGov Poll Director

Dr. Kenneth Warren SLU/YouGov Poll Associate Director steven.rogers@slu.edu kenneth.warren@slu.edu

Dr. Evan Rhinesmith SLU/YouGov Poll Associate Director evan.rhinesmith@slu.edu

Saint Louis University and YouGov surveyed 931 likely Missouri voters from September 24 { October 7 about the 2020 Election, current political issues, the COVID-19 pandemic, and education policy in Missouri. The following pages present results for each survey question. The margin of error for survey results for the full sample is 3.9%. Margins of error for questions asked to subsamples are listed below. Analyses from the SLU Poll Directors are available at http://www.slu.edu/poll.

Funding and Support

The origins of the SLU/YouGov Poll lie in an internal Big Ideas competition to de ne universitywide strategic research priorities sponsored by the Saint Louis University Research Institute. The Big Ideas competition provides funding to research initiatives that demonstrate broad faculty engagement, strong leadership and compelling research plans.

Methodology and Weighting

YouGov interviewed 1,063 respondents with an oversample of African-American respondents who were then matched down to a sample of 931 likely voters to produce the nal dataset. The full set of survey starts were matched to a sampling frame on gender, age, race, and education. The frame was constructed by strati ed sampling from the Missouri registered voter portion of the 2018 Current Population Study voter supplement with selection within strata by weighted sampling with replacements.


The matched cases were weighted to the sampling frame using propensity scores. The matched cases and the frame were combined and a logistic regression was estimated for inclusion in the frame. The propensity score function included age, gender, race/ethnicity, and years of education. The propensity scores were grouped into deciles of the estimated propensity score in the frame and post-strati ed according to these deciles.

The weights were then post-strati ed on 2016 Presidential vote choice, and a two-way strati cation of gender and age (4-categories) from the Missouri voter le to produce the nal weight.

Poll Questions and Page Numbers for Results


How do you plan to vote or cast your ballot for the November 3rd election?	4
Do you approve or disapprove of the way each is doing their jobDonald Trump?	5
Do you approve or disapprove of the way each is doing their jobThe US Congress?	6
Do you approve or disapprove of the way each is doing their job The Missouri State Legis-	
lature?	7
Do you approve or disapprove of the way each is doing their jobGovernor Mike Parson? .	8
Do you approve or disapprove of the way each is doing their jobSenator Roy Blunt?	Ç
Do you approve or disapprove of the way each is doing their jobSenator Josh Hawley?	10
If the election for President of the United States were being held today, who would you vote	
for?	11
If the election for Governor of Missouri were being held today, who would you vote for?	12
If the election for Attorney General of the State of Missouri were being held today, who would	
you vote for?	13
Constitutional Amendment 1 will be on Missouri's November ballot. It proposes extending	
the two term limit presently placed only on Missouri's Governor and State Treasurer	
to also apply to the Lt. Governor, Secretary of State, State Auditor, and Attorney	
General. Will you vote for or against Constitutional Amendment 1?	14
Constitutional Amendment 3 will be on Missouri's November ballot. It proposes:	15
Of the issues being debated by President Trump and former Vice-President Biden, which	
political issue is most important to you?	16
Of the issues being debated by Governor Parson and state auditor Galloway, which political	
issue is most important to you?	17
Which of the following do you think should be the TOP priority of the Missouri state gov-	
ernment?	18
How would you rate the followingThe Economy in the United States?	19
How would you rate the followingThe Economy in the State of Missouri?	20
How would you rate the followingPublic schools in your community?	21
How would you rate the followingPublic schools in the State of Missouri?	22
How would you rate the followingPublic schools in your community?	23
How would you rate the followingRace relations in your community?	24
How would you rate the followingYour physical health in the last month?	25
How would you rate the followingYour mental health in the last month?	26
Do you agree or disagree with the following statementsThe United States is on the right	ე-
track and headed in a good direction?	27

Do you approve or disapprove of the way each has handled the COVID-19 PandemicPresident Trump?	31
Do you approve or disapprove of the way each has handled the COVID-19 PandemicGovernor	32
· · · · · · · · · · · · · · · · · · ·	33
	34
Do you approve or disapprove of the way each has handled the COVID-19 PandemicYour fellow Missourians?	35
Missouri should make tax-funded scholarships (i.e. school vouchers) to pay for tuition at private schools available to	36
Missouri should make tax-funded (i.e. school vouchers) to pay for tuition at private schools, including private religious schools, available to	38
If Missouri established a tax-funded private school scholarship (i.e. school vouchers) program, indicate whether you support or oppose the following regulations on participating private schoolsSchools must accept any tax-funded scholarship (i.e. school vouchers)	40
In the past month, how often, if ever, did you wear a mask or face covering when in stores or	41
If the following FDA approved vaccines were available today for free, would you get itCOVID-	42
If the following FDA approved vaccines were available today for free, would you get itFlu vaccine for yourself?	43
To what extent do you trust the following institutionsFederal Drug Administration (FDA)? To what extent do you trust the following institutionsCenter for Disease Control and Pre-	44
vention (CDC)?	45
To what extent do you trust the following institutionsMissouri Department of Health and Human Services?	46
To what extent do you trust the following institutionsYour local Public Health Department?	47



How do you plan to vote or cast your ballot for the November 3rd election?

	Full	G	ender		Age				Race			
Response	Result	Men	Women	18 - 29	30 - 44	45 - 64	65 +	Whites	Blacks	Hispanics		
Vote in person on Election Day	77%	79%	75%									




Do you approve or disapprove of the way each is doing their job...The US Congress?

	Full	G	ender	Age				Race			
Response	Result	Men	Women	18 - 29	30 - 44	45 - 64	65+	Whites	Blacks	Hispanics	
Strongly approve	1%	1%	0%	0%	0%	1%	0%	1%	0%	0%	
Approve	15%	13%	18%	9%	15%	16%	17%	15%	6%	48%	
Disapprove	47%	45%	49%	41%	42%	47%	51%	46%	58%	0%	
Strongly disapprove	31%	37%	25%	48%	35%	27%	28%	32%	21%	42%	
Not sure	6%	4%	8%	1%	9%	8%	4%	6%	15%	10%	
Unweighted N	530	240	290	36	114	211	169	486	22	5	

		Party			Income	
Response	Democrats	Republicans	Independents	Below \$50k	Btwn. \$50k and \$100k	Above \$100k
Strongly approve	1%	0%	0%	1%	0%	1%
Approve	7%	28%	7%	18%	15%	7%
Disapprove	53%	44%	45%	41%	49%	53%
Strongly disapprove	35%	20%	41%	34%	26%	37%
Not sure	4%	8%	7%	5%	9%	1%
Unweighted N	191	170	145	218	167	95

		Region								
Response	High School	Some Col.	4-Year Col.	Post-Grad	StL	KC	NW MO	NE MO	SW MO	SE MO
Strongly approve	1%	1%	0%	0%	1%	0%	5%	0%	0%	0%
Approve	21%	14%	13%	6%	8%	14%	6%	12%	24%	19%
Disapprove	43%	43%	54%	53%	48%	48%	53%	45%	46%	42%
Strongly disapprove	26%	37%	31%	33%	36%	29%	27%	41%	25%	30%
Not sure	9%	5%	3%	8%	6%	9%	10%	1%	5%	10%




Do you approve or disapprove of the way each is doing their job...Governor Mike Parson?

Full Gender Age Race

Response

Result

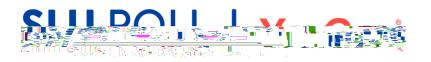



Do you approve or disapprove of the way each is doing their job...Senator Roy Blunt?


	Full	G	ender	Age				Race			
Response	Result	Men	Women	18 - 29	30 - 44	45 - 64	65+	Whites	Blacks	Hispanics	
Strongly approve	9%	11%	8%	3%	7%	10%	13%	10%	4%	4%	
Approve	34%	37%	30%	18%	31%	34%	40%	35%	20%	36%	
Disapprove	16%	15%	16%	16%	20%	14%	15%	14%	28%	34%	
Strongly disapprove	31%	32%	30%	41%	30%	31%	26%	30%	30%	23%	
Not sure	11%	5%	16%	22%	13%	10%	6%	10%	18%	3%	
Unweighted N	931	385	546	78	214	345	294	757	123	20	

		Party			Income	
Response	Democrats	Republicans	Independents	Below \$50k	Btwn. \$50k and \$100k	Above \$100k
Strongly approve	1%	17%	8%	8%	13%	7%
Approve	7%	57%	32%	31%	38%	27%
Disapprove	20%	11%	17%	16%	14%	24%
Strongly disapprove	60%	5%	31%	33%	27%	34%
Not sure	12%	9%	12%	13%	8%	8%
Unweighted N	359	287	245	396	291	156

	Education					Region				
Response	High School	Some Col.	4-Year Col.	Post-Grad	StL	KC	NW MO	NE MO	SW MO	SE MO
Strongly approve	13%	7%	10%	2%	9%	9%	9%	7%	11%	10%
Approve	40%	33%	28%	24%	27%	27%	33%	43%	40%	39%
Disapprove	17%	16%	12%	17%	17%	17%	13%	18%	13%	13%
Strongly disapprove	23%	30%	36%	51%	36%	39%	28%	21%	25%	27%
Not sure	7%	14%	14%	6%	11%	8%	18%	10%	11%	12%
Unweighted N	245	326	238	122	329	184	50	99	188	81







If the election for Governor of Missouri were being held today, who would you vote for?

	Full	G	ender		Age				Race			
Response	Result	Men	Women	18 - 29	30 - 44	45 - 64	65+	Whites	Blacks	Hispanics		
Mike Parson (R)	50%	54%	45%	22%	41%	54%	60%	55%	9%	23%		
Nicole Galloway (D)	44%	40%	47%					·				




If the election for Attorney General of the State of Missouri were being held today, who would you vote for?

	Full	Ge	ender		Ag	е			Race	
Response	Result	Men	Women	18 - 29	30 - 44	45 - 64	65+	Whites	Blacks	Hispanics
Eric Schmitt (R)	49%	56%	44%	15%	40%	54%	60%	54%	11%	18%
Richard Finneran (D)	40%	37%	43%	64%	47%	38%	31%	35%	79%	82%
Other	3%	3%	2%	18%	4%	1%	0%	3%	3%	0%
Not sure	8%	4%	11%	4%	9%	7%	9%	8%	7%	0%
Unweighted N	470	198	272	34	107	179	150	393	51	10

		Party			Income	
Response	Democrats	Republicans	Independents	Below \$50k	Btwn. \$50k and \$100k	Above \$100k
Eric Schmitt (R)	1%	94%	41%	48%	53%	37%
Richard Finneran (D)	91%	2%	38%	40%	37%	58%
Other	1%	1%	7%	2%	5%	0%
Not sure	7%	3%	14%	9%	6%	5%
Unweighted N	176	151	125	205	149	78

		Educ	Region							
Response	High School	Some Col.	4-Year Col.	Post-Grad	StL	KC	NW MO	NE MO	SW MO	SE MO
Eric Schmitt (R)	65%	44%	44%	20%	39%	30%	46%	62%	63%	72%
Richard Finneran (D)	25%	43%	47%	72%	46%	58%	44%	29%	31%	20%
Other	3%	5%	1%	0%	2%	8%	5%	1%	0%	2%
Not sure	7%	8%	8%	9%	13%	4%	6%	8%	6%	6%
Unweighted N	125	161	125	59	163	95	23	47	101	41

The margin of error for the full results for this question is 5.28.




Constitutional Amendment 1 will be on Missouri's November ballot. It proposes extending the two term limit presently placed only on Missouri's Governor and State Treasurer to also apply to the Lt. Governor, Secretary of State, State Auditor, and Attorney General. Will you vote for or against Constitutional Amendment 1?

	Full	G	ender		Ag	е		Race			
Response	Result	Men	Women	18 - 29	30 - 44	45 - 64	65+	Whites	Blacks	Hispanics	
For	51%	53%	50%	27%	59%	53%	54%	53%	33%	44%	
Against	29%	31%	27%	40%	22%	29%	28%	28%	31%	33%	
Not sure	20%	16%	23%	32%	19%	17%	18%	19%	36%	23%	
Unweighted N	461	187	274	44	107	166	144	364	72	10	

		Party			Income	
Response	Democrats	Republicans	Independents	Below \$50k	Btwn. \$50k and \$100k	Above \$100k
For	48%	59%	46%	48%	55%	58%
Against	34%	25%	28%	28%	30%	25%
Not sure	18%	16%	26%	24%	15%	18%
Unweighted N	183	136	120	191	142	78

		Education						Region				
Response	High School	Some Col.	4-Year Col.	Post-Grad	StL	KC	NW MO	NE MO	SW MO	SE MO		
For	47%	53%	52%	60%	49%	56%	63%	55%	43%	59%		
Against	33%	28%	27%	19%	37%	21%	22%	27%	30%	18%		
Not sure	21%	18%	21%	21%	14%	23%	14%	17%	27%	23%		
Unweighted N	120	165	113	63	166	89	27	52	87	40		

The margin of error for the full results for this question is 5.76.



Constitutional Amendment 3 will be on Missouri's November ballot. It proposes:...

- Banning all gifts valued at \$5.00 or more from paid lobbyists and their employees
- Reducing legislative campaign contribution limits from individuals and entities by \$100 for state senatorial candidates, leaving unchanged contributions to state representative candidates
- Changing the redistricting process voters approved in 2018 by transferring responsibility for drawing state legislative districts from the Nonpartisan State Demographer to Governor-appointed bipartisan commissions; thereby modifying and reordering the 2018 redistricting criteria.

Will you vote for or against Constitutional Amendment 3?


	Full Gender Age					Race				
Response	Result	Men	Women	18 - 29	30 - 44	45 - 64	65+	Whites	Blacks	Hispanics
For	35%	41%	29%	24%	40%	33%	37%	34%	48%	55%
Against	43%	43%	42%	43%	37%	42%	46%	44%	32%	36%
Not sure	23%	16%	28%	33%	22%	25%	17%	23%	19%	10%
Unweighted N	470	198	272	34	107	179	150	393	51	10

		Party			Income	
Response	Democrats	Republicans	Independents	Below \$50k	Btwn. \$50k and \$100k	Above \$100k
For	27%	43%	33%	41%	28%	35%
Against	58%	34%	36%	40%	45%	49%
Not sure	15%	23%	30%	19%	28%	16%
Unweighted N	176	151	125	205	149	78

Education


Region

Rts@lonseAdTJ/F2161518 J 0.32248 (Rth) TJETrTf 32.2%



Of the issues being debated by Governor Parson and state auditor Galloway, which political issue is most important to you?

	Full	G	ender		Ag	e			Race	
Response	Result	Men	Women	18 - 29	30 - 44	45 - 64	65+	Whites	Blacks	Hispanics
Economy	24%	32%	17%							




Which of the following do you think should be the TOP priority of the Missouri state government?

	Full	G	ender	nder Age				Race		
Response	Result	Men	Women	18 - 29	30 - 44	45 - 64	65+	Whites	Blacks	Hispanics
Economy	39%	42%	37%	21%	32%	46%	44%	40%	38%	46%
Health care	34%	32%	36%	43%	35%	35%	28%	33%	40%	33%
Education	13%	11%	14%	19%	19%	9%	11%	13%	13%	12%
Infrastructure	10%	12%	9%	9%	10%	7%	14%	10%	6%	9%
Other	4%	4%	4%	7%	5%	3%	4%	4%	2%	0%
Unweighted N	931	385	546	78	214	345	294	757	123	20

		Party			Income	
Response	Democrats	Republicans	Independents	Below \$50k	Btwn. \$50k and \$100k	Above \$100k
Economy	17%	59%	36%	36%	42%	33%
Health care	54%	18%	33%	39%	28%	39%
Education	18%	9%	13%	13%	12%	15%
Infrastructure	9%	10%	12%	9%	12%	10%
Other	2%	3%	6%	3%	5%	2%
Unweighted N	359	287	245	396	291	156


		Education				Region					
Response	High School	Some Col.	4-Year Col.	Post-Grad	StL	KC	NW MO	NE MO	SW MO	SE MO	
Economy	46%	40%	36%	19%	35%	39%	32%	26%	51%	48%	
Health care	33%	35%	29%	42%	42%	30%	43%	30%	27%	31%	
Education	10%	9%	16%	25%	13%	11%	11%	22%	12%	7%	
Infrastructure	8%	9%	15%	12%	7%	13%	12%	20%	8%	5%	
Other	2%	6%	4%	2%	3%	6%	3%	2%	2%	9%	
Unweighted N	245	326	238	122	329	184	50	99	188	81	



How would you rate the following...The Economy in the United States?

Full Gender Age Race


Response Result



How would you rate the following...The Economy in the State of Missouri?

	Full	G	ender		Ag	е			Race	
Response	Result	Men	Women	18 - 29	30 - 44	45 - 64	65+	Whites	Blacks	Hispanics
Excellent	4%	5%	2%	1%	6%	4%	2%	3%	6%	4%
Good	31%	36%	26%	26%	23%	28%	41%	33%	9%	13%
Fair	37%	35%	39%	33%	39%	39%	36%	37%	40%	39%
Poor	25%	20%	30%	29%	28%	28%	19%	23%	39%	33%
Not sure	3%	3%	3%	12%	3%	1%	3%	3%	6%	12%
Unweighted N	931	385	546	78	214	345	294	757	123	20


		Party			Income					
Response	Democrats	Republicans	Independents	Below \$50k	Btwn. \$50k and \$100k	Above \$100k				
Excellent	1%	6%	3%	2%	5%	5%				
Good	5%	49%	32%	25%	37%	26%				
Fair	43%	34%	37%	39%	37%	5F5]TJ -364.937 -145446 Td				



How would you rate the following...Public schools in your community?

	Full	G	ender		Ag	е			Race	
Response	Result	Men	Women	18 - 29	30 - 44	45 - 64	65+	Whites	Blacks	Hispanics
Excellent	8%	9%	7%	4%	9%	8%	10%	8%	10%	13%
Good	34%	35%	33%	25%	31%	33%	41%	36%	17%	19%
Fair	29%	27%	31%	30%	28%	27%	32%	28%	38%	37%
Poor	24%	23%	25%	35%	28%	26%	14%	23%	33%	31%
Not sure	5%	5%	5%	6%	4%	7%	4%	6%	3%	0%
Unweighted N	931	385	546	78	214	345	294	757	123	20

		Party			Income	
Response	Democrats	Republicans	Independents	Below \$50k	Btwn. \$50k and \$100k	Above \$100k
Excellent	6%	12%	6%	6%	10%	9%
Good	23%	44%	35%	34%	28%	43%
Fair	37%	20%	32%	28%	34%	24%
Poor	28%	19%	24%	28%	23%	22%
Not sure	5%	5%	3%	5%	5%	1%
Unweighted N	359	287	245			



How would you rate the following...Public schools in the State of Missouri?

Full Gender Age Race

Response Result | Men Women | 18 - 29 | 30 - 44 | 45 - 64 | 65 + |



How would you rate the following...Public schools in your community?

	Full	G	ender	Age			Race			
Response	Result	Men	Women	18 - 29	30 - 44	45 - 64	65+	Whites	Blacks	Hispanics
Excellent	8%	13%	4%	12%	14%	7%	5%	8%	9%	0%
Good	33%	35%	31%	25%	29%	33%	38%	35%	10%	17%
Fair	31%	26%	35%	29%	28%	31%	32%	33%	18%	14%
Poor	25%	23%	27%	34%	24%	26%	23%	22%	60%	51%
Not sure	3%	2%	3%	1%	5%	3%	2%	2%	3%	18%
Unweighted N	931	385	546	78	214	345	294	757	123	20

		Party			Income	
Response	Democrats	Republicans	Independents	Below \$50k	Btwn. \$50k and \$100k	Above \$100k
Excellent	5%	8%	12%	5%	11%	15%
Good	25%	39%	35%	32%	34%	37%
Fair	32%	31%	28%	33%	29%	23%
Poor	34%	19%	24%	27%	24%	23%
Not sure	4%	3%	2%	4%	2%	2%
Unweighted N	359	287	245	396	291	156


		Education						Region					
Response	High School	Some Col.	4-Year Col.	Post-Grad	StL	KC	NW MO	NE MO	SW MO	SE MO			
Excellent	6%	10%	9%	8%	8%	7%	15%	10%	5%	11%			
Good	38%	26%	33%	38%	27%	28%	33%	44%	36%	39%			
Fair	26%	34%	31%	33%	28%	25%	43%	31%	36%	29%			
Poor	26%	28%	25%	19%	34%	35%	8%	12%	20%	21%			
Not sure	4%	2%	2%	1%	3%	4%	1%	4%	3%	1%			
Unweighted N	245	326	238	122	329	184	50	99	188	81			



How would you rate the following...Race relations in your community?


	Full	G	ender		Ag	e			Race	
Response	Result	Men	Women	18 - 29	30 - 44	45 - 64	65+	Whites	Blacks	Hispanics
Excellent	10%	15%	6%	7%	15%	10%	9%	11%	6%	7%
Good	35%	36%	35%	24%	26%	36%	45%	38%	12%	22%
Fair	28%	26%	30%	26%	34%	28%	26%	29%	24%	19%
Poor	22%	18%	25%	36%	20%	23%	17%	18%	53%	51%
Not sure	4%	5%	4%	7%	6%	3%	4%	4%	5%	1%
Unweighted N	931	385	546	78	214	345	294	757	123	20


		Party			Income	
Response	Democrats	Republicans	Independents	Below \$50k	Btwn. \$50k and \$100k	Above \$100k
Excellent	2%	16%	12%	9%	16%	5%
Good	15%	52%	37%	34%	37%	33%
Fair	36%	22%	29%	29%	25%	32%
Poor	41%	8%	18%	23%	21%	28%
Not sure	5%	2%	3%	5%	2%	2%
Unweighted N	359	287	245			



How would you rate the following...Your physical health in the last month?

	Full	Ge	ender		Ag	е			Race	
Response	Result	Men	Women	18 - 29	30 - 44	45 - 64	65+	Whites	Blacks	Hispanics
Excellent	18%	21%	15%	18%	25%	14%	18%	18%	18%	21%
Good	52%	50%	53%	44%	40%	54%	61%	53%	47%	46%
Fair	22%	20%	24%	25%	28%	22%	16%	21%	25%	33%
Poor	8%	9%	7%	13%	7%	11%	5%	8%	10%	0%
Not sure	0%	0%	0%	0%	0%	0%	1%	0%	1%	0%
Unweighted N	931	385	546							






Do you agree or disagree with the following statements...The United States is on the right track and headed in a good direction?

	Full	G	ender	Age						
Response	Result	Men	Women	18 - 29	30 - 44	45 - 64	65+	Whites	Blacks	Hispanics
Agree	38%	41%	35%	9%	26%	41%	52%	40%	0%	48%
Disagree	54%	51%	57%	81%	65%	51%	40%	52%	92%	42%
Not Sure	8%	8%	8%	10%	9%	8%	8%	8%	8%	10%
Unweighted N	530	240	290	36	114	211	169	486	22	5

		Party			Income	
Response	Democrats	Republicans	Independents	Below \$50k	Btwn. \$50k and \$100k	Above \$100k
Agree	3%	70%	35%	35%	43%	28%
Disagree	96%	20%	56%	58%	48%	68%
Not Sure	2%	10%	9%	7%	9%	4%
Unweighted N	191	170	145	218	167	95

		Education				Region				
Response	High School	Some Col.	4-Year Col.	Post-Grad	StL	KC	NW MO	NE MO	SW MO	SE MO
Agree	50%	36%	36%	8%	29%	33%	33%	45%	47%	42%
Disagree	41%	54%	61%	84%	65%	63%	57%	47%	45%	43%
Not Sure	9%	11%	3%	8%	7%	4%	9%	8%	8%	15%
Unweighted N	143	166	154	67	156	104	34	51	127	58

The margin of error for the full results for this question is 5.22.




Do you agree or disagree with the following statements...The State of Missouri is on the right track and headed in a good direction?

	Full	G	ender		Ag	e			Race	
Response	Result	Men	Women	18 - 29	30 - 44	45 - 64	65+	Whites	Blacks	Hispanics
Agree	43%	46%	38%	21%	25%	45%	57%	44%	13%	48%
Disagree	44%	41%	48%	69%	57%	40%	34%	43%	71%	42%
Not Sure	13%	12%	14%	11%	18%	14%	10%	13%	16%	10%
Unweighted N	529	239	290	36	114	210	169	485	22	5

		Party			Income	
Response	Democrats	Republicans	Independents	Below \$50k	Btwn. \$50k and \$100k	Above \$100k
Agree	5%	72%	42%	38%	49%	34%
Disagree	87%	12%	47%	49%	39%	58%
Not Sure	8%	16%	11%	14%	12%	8%
Unweighted N	190	170	145	218	166	95

Education Region


Response High School Some Col. 4-Year Col. Post-Grad | StL KC NW MO NE00(4-Y6)-05[(218)-6326(MO)-1000(NE




Mark and Patricia McCloskey attracted national attention when they waved their guns at protesters from the front of their St. Louis home. While the St. Louis Prosecuting Attorney charged the McCloskey's with unlawful use of a weapon, others felt that the McCloskey's acted responsibly within their rights to defend their home. Do you believe the McCloskey's...

	Full	G	ender		Ag	e			Race	
Response	Result	Men	Women	18 - 29	30 - 44	45 - 64	65+	Whites	Blacks	Hispanics
Acted responsibly within their										

Acted responsibly within their rights to defend their home






Do you approve or disapprove of the way each has handled the COVID-19 Pandemic...Your local government leaders (i.e. Mayor and County Executives)?


	Full	G	ender		Ag	е			Race	
Response	Result	Men	Women	18 - 29	30 - 44	45 - 64	65+	Whites	Blacks	Hispanics
Strongly approve	14%	16%	12%	7%	10%	16%	18%	16%	0%	0%
Approve	42%	36%	48%	32%	48%	42%	42%	42%	50%	26%
Disapprove	20%	22%	17%	20%	23%	15%	23%	20%	19%	2%
Strongly disapprove	15%	14%	16%	28%	11%	17%	10%	15%	3%	69%
Not sure	9%	11%	7%	13%	8%	10%	6%	7%	27%	3%
Unweighted N	461	187	274	44	107	166	144	364	72	10

		Party			Income	
Response	Democrats	Republicans	Independents	Below \$50k	Btwn. \$50k and \$100k	Above \$100k
Strongly approve	10%	18%	9%	11%	13%	13%
Approve	40%	47%	40%	43%	51%	36%
Disapprove	22%	19%	20%	20%	18%	26%
Strongly disapprove	18%	7%	24%	17%	12%	16%
Not sure	10%	9%	8%	9%	7%	9%
Unweighted N	183	136	120	191	142	78

		Educ	ation				I	Region		
Response	High School	Some Col.	4-Year Col.	Post-Grad	StL	KC	NW MO	NE MO	SW MO	SE MO
Strongly approve	18%	13%	10%	11%	9%	10%	29%	9%	19%	24%
Approve	42%	37%	48%	51%	40%	45%	29%	49%	42%	44%
Disapprove	13%	25%	23%	18%	22%	22%	29%	25%	10%	18%
Strongly disapprove	15%	16%	13%	17%	14%	18%	14%	8%	23%	7%
Not sure	12%	9%	6%	3%	15%	6%	0%	10%	5%	7%
Unweighted N	120	165	113	63	166	89	27	52	87	40

The margin of error for the full results for this question is 5.76.






Missouri should make tax-funded scholarships (i.e. school vouchers) to pay for tuition at private schools available to

	Full	Ge	ender		Ag	e			Race	
Response	Result	Men	Women	18 - 29	30 - 44	45 - 64	65+	Whites	Blacks	Hispanics
All households with school-age	30%	35%	26%	26%	36%	31%	27%	28%	50%	45%
children, regardless of house-										
hold income										
Only for households earning up	21%	20%	23%	16%	30%	21%	18%	21%	23%	36%
to 250% of the federal poverty										
level (e.g. households of 4										
earning up to \$65,500)			201							
Only those students with doc-	6%	4%	8%	9%	6%	4%	8%	7%	6%	0%
umented learning disabilities,										
regardless of household income	400/	410/	4.407	400/	200/	4.40/	470/	450/	210/	100/
Missouri should not make tax-	42%	41%	44%	49%	28%	44%	47%	45%	21%	19%
funded scholarships (i.e. school vouchers) available to pay for										
, , , , , ,										
tuition at private schools.	004	005	F 4 /	7.0	04.4	0.45	004	757	400	
Unweighted N	931	385	546	78	214	345	294	757	123	20

		Party			Income	
Response	Democrats	Republicans	Independents	Below \$50k	Btwn. \$50k and \$100k	Above \$100k
All households with school-age children, regardless of household income	22%	33%	33%	30%	29%	28%
Only for households earning up to 250% of the federal poverty level (e.g. households of 4 earning up to \$65,500)	23%	22%	19%	23%	22%	19%
Only those students with doc- umented learning disabilities, regardless of household income	7%	7%	6%	9%	4%	6%
Missouri should not make tax- funded scholarships (i.e. school vouchers) available to pay for tuition at private schools.	48%	38%	42%	37%	45%	46%
Unweighted N	359	287	245	396	291	156


		Educ	ation				ı	Region		
Response	High School	Some Col.	4-Year Col.	Post-Grad	StL	KC	NW MO	NE MO	SW MO	SE MO
All households with school-age children, regardless of household income	27%	32%	33%	28%	36%	31%	37%	29%	19%	35%
Only for households earning up to 250% of the federal poverty level (e.g. households of 4 earning up to \$65,500)	20%	23%	19%	28%	19%	22%	25%	24%	18%	31%
Only those students with doc- umented learning disabilities, regardless of household income	7%	8%	5%	1%	4%	6%	0%	8%	9%	9%
Missouri should not make tax- funded scholarships (i.e. school vouchers) available to pay for tuition at private schools.	47%	37%	42%	44%	41%	42%	37%	40%	54%	25%
Unweighted N	245	326	238	122	329	184	50	99	188	81



Missouri should make tax-funded (i.e. school vouchers) to pay for tuition at private schools, including private religious schools, available to


FullGenderAgeRaceResponseResult | Men | Women |

		Educ	ation				ļ	Region		
Response	High School	Some Col.	4-Year Col.	Post-Grad	StL	KC	NW MO	NE MO	SW MO	SE MO
All households with school-age children, regardless of household income	26%	30%	32%	25%	36%	27%	28%	27%	17%	36%
Only for households earning up to 250% of the federal poverty level (e.g. households of 4 earning up to \$65,500)	17%	19%	14%	9%	12%	15%	20%	20%	15%	28%
Only those students with documented learning disabilities, regardless of household income	5%	5%	3%	2%	4%	2%	3%	7%	5%	3%
Missouri should not make tax- funded scholarships (i.e. schoo	52%	46%	50%	64%	48%	55%	48%	46%	63%	32%
Unweighted N	245	326	238	122	329	184	50	99	188	81




If Missouri established a tax-funded private school scholarship (i.e. school vouchers) program, indicate whether you support or oppose the following regulations on participating private schools...Schools must accept any tax-funded scholarship (i.e. school vouchers) to fully cover all costs of attendance

	Full	G	ender		Ag	e			Race		
Response	Result	Men	Women	18 - 29	30 - 44	45 - 64	65+	Whites	Blacks	Hispanics	
Strongly support	25%	25%	24%	30%	31%	27%	16%	23%	38%	59%	
Support	35%	36%	34%								



In the past month, how often, if ever, did you wear a mask or face covering when in stores or other businesses?

FullGenderAgeRaceResponseResult | Men | Women | 18 - 29 | 30 - 44 | 45 - 64 | 65 + | Whites | Blacks | Hispanics




If the following FDA approved vaccines were available today for free, would you get it...COVID-19 immunization for yourself?

	Full	G	ender	Age			Age Race			
Response	Result	Men	Women	18 - 29	30 - 44	45 - 64	65+	Whites	Blacks	Hispanics
De nitely	25%	28%	22%	27%	26%	21%	28%	26%	15%	16%
Probably	26%	28%	24%	33%	30%	22%	26%	27%	26%	10%
Probably not	23%	20%	27%	22%	18%	25%	26%	22%	30%	35%
De nitely not	25%	24%	27%	18%	26%	31%	21%	25%	29%	39%
Unweighted N	931	385	546	78	214	345	294	757	123	20

		Party			Income	
Response	Democrats	Republicans	Independents	Below \$50k	Btwn. \$50k and \$100k	Above \$100k
De nitely	30%	23%	23%	26%	21%	35%
Probably	30%	21%	30%	25%	27%	26%
Probably not	23%	22%	26%	24%	22%	21%
De nitely not	18%	34%	21%	25%	29%	18%
Unweighted N	359	287	245	396	291	156

		Education						Region					
Response	High School	Some Col.	4-Year Col.	Post-Grad	StL	KC	NW MO	NE MO	SW MO	SE MO			
De nitely	23%	23%	29%	31%	29%	27%	22%	31%	21%	13%			
Probably	26%	26%	29%	24%	29%	20%	21%	32%	24%	30%			
Probably not	23%	21%	23%	34%	22%	25%	27%	17%	27%	23%			
De nitely not	29%	30%	19%	11%	21%	28%	31%	20%	27%	34%			
Unweighted N	245	326	238	122	329	184	50	99	188	81			




If the following FDA approved vaccines were available today for free, would you get it...Flu vaccine for yourself?

	Full	G	ender	Age				Race		
Response	Result	Men	Women	18 - 29	30 - 44	45 - 64	65+	Whites	Blacks	Hispanics
De nitely	56%	55%	57%	58%	52%	50%	66%	57%	45%	61%
Probably	13%	13%	12%	13%	14%	14%	10%	12%	19%	3%
Probably not	11%	12%	11%	15%	14%	12%	8%	11%	18%	12%
De nitely not	20%	20%	20%	14%	20%	24%	16%	20%	19%	24%
Unweighted N	931	385	546	78	214	345	294	757	123	20

		Party			Income	
Response	Democrats	Republicans	Independents	Below \$50k	Btwn. \$50k and \$100k	Above \$100k
De nitely	73%	47%	53%	59%	51%	62%
Probably	11%	15%	11%	9%	15%	16%
Probably not	7%	10%	17%	11%	12%	8%
De nitely not	9%	27%	19%	21%	21%	14%
Unweighted N	359	287	245	396	291	156

		Education						Region				
Response	High School	Some Col.	4-Year Col.	Post-Grad	StL	KC	NW MO	NE MO	SW MO	SE MO		
De nitely	52%	52%	62%	77%	59%	57%	57%	58%	54%	48%		
Probably	14%	11%	15%	9%	15%	11%	11%	15%	12%	8%		
Probably not	11%	14%	9%	8%	12%	10%	12%	15%	10%	11%		
De nitely not	24%	23%	14%	6%	14%	22%	20%	12%	24%	32%		
Unweighted N	245	326	238	122	329	184	50	99	188	81		



To what extent do you trust the following institutions...Federal Drug Administration (FDA)?

Full Gender Age Race

Response Result | Men Women | 18 - 29




To what extent do you trust the following institutions...Center for Disease Control and Prevention (CDC)?

	Full	G	ender	3						
Response	Result	Men	Women	18 - 29	30 - 44	45 - 64	65+	Whites	Blacks	Hispanics
De nitely trust	20%	20%	20%	25%	27%	18%	16%	19%	31%	21%
Probably trust	46%	42%	50%	50%	45%	45%	47%	46%	45%	50%
Probably not trust	20%	22%	18%	16%	12%	21%	25%	21%	14%	4%
De nitely not trust	14%	16%	12%	8%	15%	16%	12%	14%	9%	24%
Unweighted N	931	385	546	78	214	345	294	757	123	20

		Party			Income	
Response	Democrats	Republicans	Independents	Below \$50k	Btwn. \$50k and \$100k	Above \$100k
De nitely trust	33%	13%	17%	23%	17%	24%
Probably trust	52%	41%	47%	46%	47%	47%
Probably not trust	11%	27%	19%	19%	18%	19%
De nitely not trust	4%	18%	17%	13%	18%	10%
Unweighted N	359	287	245	396	291	156

	Education					Region					
Response	High School	Some Col.	4-Year Col.	Post-Grad	StL	KC	NW MO	NE MO	SW MO	SE MO	
De nitely trust	19%	19%	22%	25%	26%	21%	24%	23%	14%	10%	
Probably trust	47%	44%	46%	50%	52%	43%	42%	37%	44%	50%	
Probably not trust	18%	21%	21%	18%	13%	18%	14%	30%	25%	24%	
De nitely not trust	16%	15%	11%	7%	9%	18%	20%	10%	16%	17%	
Unweighted N	245	326	238	122	329	184	50	99	188	81	




To what extent do you trust the following institutions...Missouri Department of Health and Human Services?

	Full	G	ender	Age			Race			
Response	Result	Men	Women	18 - 29	30 - 44	45 - 64	65+	Whites	Blacks	Hispanics
De nitely trust	13%	14%	12%	13%	19%	11%	11%	11%	26%	20%
Probably trust	59%	57%	61%	64%	55%	60%	60%	60%	54%	56%
Probably not trust	20%	21%	20%	9%	17%	23%	24%	21%	12%	23%
De nitely not trust	8%	8%	7%	15%	9%	6%	6%	7%	8%	1%
Unweighted N	931	385	546	78	214	345	294	757	123	20

		Party			Income	
Response	Democrats	Republicans	Independents	Below \$50k	Btwn. \$50k and \$100k	Above \$100k
De nitely trust	14%	15%	8%	14%	15%	11%
Probably trust	65%	55%	59%	62%	54%	60%
Probably not trust	17%	24%	19%	16%	22%	25%
De nitely not trust	4%	5%	14%	9%	9%	4%
Unweighted N	359	287	245	396	291	156

	Education					Region					
Response	High School	Some Col.	4-Year Col.	Post-Grad	StL	KC	NW MO	NE MO	SW MO	SE MO	
De nitely trust	15%	10%	13%	13%	15%	10%	11%	15%	9%	19%	
Probably trust	59%	63%	56%	51%	63%	57%	63%	59%	58%	53%	
Probably not trust	18%	17%	27%	27%	18%	22%	19%	23%	22%	18%	
De nitely not trust	8%	9%	4%	9%	5%	12%	6%	2%	10%	10%	
Unweighted N	245	326	238	122	329	184	50	99	188	81	



To what extent do you trust the following institutions...Your local Public Health Department?

	Full	Gender			Ag	e	Race			
Response	Result	Men	Women	18 - 29	30 - 44	45 - 64	65+	Whites	Blacks	Hispanics
De nitely trust	15%	16%	15%	10%	24%	14%	13%	14%	26%	19%
Probably trust	62%	61%	63%	72%	56%	60%	65%	63%	54%	45%